

Website- <u>www.aarf.asia</u>, Email : <u>editoraarf@gmail.com</u>

Applications with Regard to Declining Manufacturing Equipment JAGVIR SINGH

Department of Mathematics, Jaipur National University Jaipur, India DOI:aarf.irjmeit.33874.33654

Abstract: Every industrial piece of equipment ages mechanically with usage, decreasing its ability to perform its functions as intended. Due to the increased demand for such equipment, operating and maintenance expenses have increased, necessitating its replacement. However, the goal of this analysis is to determine the exact time at which it is most economical to replace the designated equipment.

Keywords: Replacement theory, Maintenance Cost

1. Introduction

A machine can become defective, break down entirely, or degenerate and need care. The cost of replacing or maintaining a machine is money. The financial component needs to be taken care of because it has a greater impact. This has continued to motivate me to work hard on the "spare problem." The majority of replacement difficulties are related to an organization's aim to maximise earnings while minimising expenses. Equipment maintenance has become more challenging. Raising maintenance expenses is detrimental to the company. It will ultimately lead to losses.

When maintenance costs increase, equipment replacement becomes a pressing necessity. Any organisation that uses equipment must replace such equipment because of the on-going rise in repair and maintenance costs. Asset extraphilosophy was defined as aorganization by Desu (2017) to study and design the greatest replacement method for a firm's strength. Not only should a decision be made about whether to replace or not, but also on how frequently to replace these assets. Prem Kumar Gupta and D.S. Hira (2000)

© Association of Academic Researchers and Faculties (AARF)

claim that equipment needs to be replaced not since it no elongated meets the intended ideals or conditions but rather because supplementary advanced paraphernalia with greater ideals is found. The following factors should be given careful consideration in order to make the best decision possible regarding asset replacement:

- The cost of the new asset, the cost of repairs and maintenance, and the purchase price of the old asset or piece of equipment that will be replaced.
- The replacement asset previously incurred capital costs.
- Opportunity cost and Taxes and investment incentives paid on the item that will be replaced.

P. Rama Murthy (2007) claims that when businesses want to replace machinery or equipment, they may have to weigh several alternatives that involve comparing prices for things like operation and maintenance. There are several methods for figuring out when to replace decaying machines in order to make the best choice, including:

- Replacement of products whose maintenance costs rise over time but the worth of money stays the same.
- Replacing objects whose upkeep costs rise over period and the worth of currency fluctuates over time.
- To contrast several options or the notion of present value.

Many scholars have already investigated the machine replacement problem, although many of the papers describe the methods for modeling the problem without any practical use. Aimed atcase, Renewal philosophy was taken in aengine by Tai 2005. The information presented in their research may not make sense to replacement models that can be understood by mathematicians and individuals from other fields.

The goal of this schoolwork is to mature a replacement model and apply it to decide when it is time to substitutetackle whose repair and care costs rise over period and whose efficiency declines. This paper uses the theoretical framework of the spare of matters whose upkeep and repair costs rise with period, ignoring variations in the price of money through the dated, to determine the appropriate time to replace the 250 KVA Milan generating plant used for six years at The Poly Ibadan, AdeseunOgundoyinProperty, Eruwa in Oyo State of Nigeria.

[©] Association of Academic Researchers and Faculties (AARF)

A Monthly Double-Blind Peer Reviewed Refereed Open Access International e-Journal - Included in the International Serial Directories.

1.1 Some Practical Phrases Used Scrap Value:

Continuous or persistent use of a machine causes a loss in the asset's economic worth, which may necessitate selling the machine. The asset's final selling price is referred to as its scrap value.

1.2 Depreciation

A variety of assets, including cars, machinery, tools, houses, and generating plants, have a value that decreases over time. This decline may be brought on by the asset's physical depreciation or its obsolescence. Yes, a machine (like a generating plant) cannot be used indefinitely. Each machine's productive capability will decrease with continued use, which will lower its value. On the other side, when a new, enhanced version is released, some assets become outdated. Depreciation is the term used to describe such a value reduction.

1.3 Cost of procurement:

This is the quoted inventory price less any authorized discounts shipping costs. Replacement cost is the price at which a similar asset to the one being replaced could now be purchased. That is the current acquired price of an identical asset in all other cases.

2. Data Analysis and Methods:

The Polytechnic AdeseunOgundoyin Campus, Eruwa supplied the information that was utilized in this study. The information addressed the cost of upkeep for the Mikano generating facility over a six-year period. The approach taken in this study ignores variations in the worth of money throughout the study old-fashioned in favor of replacing things whose maintenance and repair expenses rise with time. This methodology aims to reduce the usualonce a year cost of machinery whose conservation costs rise over while while their tussle value stays the same. The concentrationproportion is zero and computations must be created on typical annual cost because fluctuations in the wealth of money are not taken into account. If this situation occurs, we can employ any of these two methods:

[©] Association of Academic Researchers and Faculties (AARF)

A Monthly Double-Blind Peer Reviewed Refereed Open Access International e-Journal - Included in the International Serial Directories.

2.1 Case 1:

If time't' is a constantinconstant

Agreement's D= capital total of the apparatus

S = scrap rate of the apparatus

Z=Average almanacover-all cost of the apparatus

m=Integer of years the apparatus has remainedrummage-sale.

F (t) =operating and upkeep cost of the paraphernalia at period t.

Later, Annual cost of the apparatus at periodz = capital cost - scrap worth + keep cost at period t.

Now, the entire upkeep cost incurred throughout n years = $\int_0^m fz d(z)$

Whole cost suffered throughout n years

$$TD = D-S + \int_0^m fz d(z)$$
$$ATD_m = \frac{1}{m} \left[D - S + \int_0^m fz d(z) \right]$$

To control the value of ndesigned for which ATD_m is smallest, we will discriminating $ATD_m w.r.t.m$

$$\frac{d(ATD_m)}{d_m} = \frac{1}{m^2}(D-S) - \frac{1}{m^2} \int_0^m fz d(z)$$

If

$$\frac{d(ATD_m)}{d_m} = 0$$

Then
$$F(m) = \frac{1}{m} \left[D - S + \int_0^m fz d(z) \right]$$
$$= ATD_m$$

So, when the normal yearly cost of data equals the existing upkeep cost, the equipment should be changed. With the explicit function for the maintenance and repair expenses offered, one can use this result to determine when it is time to replace decaying industrial or organizational equipment.

2.2 Case 2:

Presumptuous the period'z' is a distinct variable, the whole cost experienced through n centuries, is arithmetically articulated as:

© Association of Academic Researchers and Faculties (AARF)

 $TD = D - S + \int_0^m fz d(z)$

andusual annual cost sustained on the tackle

$$\frac{1}{m} \left[\mathbf{D} - \mathbf{S} + \int_0^m fz \right] = \mathbf{A} \mathbf{T} D_m \dots (1)$$

Later, to estimation the smallest value of n for which ATD_m is least, below dissimilarity has

to be painstaking

 $ATD_{m-1} > ATD_m < ATD_{m+1}$

Mathematically, the inequality can be resolved as

$$\begin{array}{l} \operatorname{ATD}_{m-1} - \operatorname{ATD}_m > 0 \\ \operatorname{ATD}_{m+1} - \operatorname{ATD}_m > 0 \end{array}$$

From equation (1), if m = m + 1, equ (1) becomes

$$ATD_{m-1} = \frac{1}{m+1} \left[D - S + \int_{z=0}^{m+1} fz \right]$$
$$= \frac{1}{m+1} \left[D - S + \int_{z=0}^{m} fz + f(m+1) \right]$$
$$= \frac{m}{m+1} \cdot ATD_{m+1} + \frac{f(m+1)}{m+1}$$
$$\therefore$$
$$ATD_{m-1} - ATD_{m} = \frac{f(m+1)}{m+1} - \frac{ATD_{m}}{m}$$
Subsequently
$$ATD_{m-1} - ATD_{m} > 0$$
$$\frac{f(m+1)}{m+1} - \frac{ATD_{m}}{m+1} > 0$$
Or
$$f(m+1) - ATD_{m} > 0$$
Correspondingly
$$ATD_{m-1} - ATD_{m} > 0,$$
Crops

 $f(m)>ATD_{m-1}$

After overhead outcomes, the subsequent standby policies intend to be painstaking when attractive a verdict:

• When the effective and conservation cost on behalf of the subsequent year, f(m+1) is supplementary than the normal annual total of nth year, ATD_m single takes to trade the piece at the finish of n centuries.

That $\operatorname{isf}(m+1) > \frac{1}{m} \left[D - S + \int_{z=0}^{m} fz \right]$

• If the in a row expenditure of the present-day year is less than the aforementioned year's normal annual charge, ATD_{m-1} , then, one would not swap the weakening item.

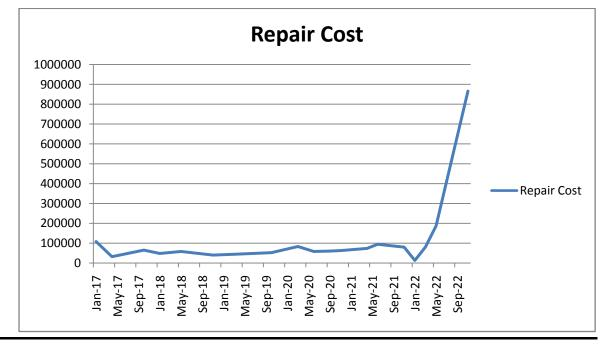
© Association of Academic Researchers and Faculties (AARF)

That is
$$f(m) < \frac{1}{m-1} \left[D - S + \int_{z=0}^{m-1} fz \right]$$

From upstairsstrategies it was bare that m is optimum at the smallest average almanac cost. The numbers offered on the table underneath displays the time of mending and upkeep cost of the creating plant actuality used at The Polytechnic Ibadan, AdeseunOgundoyin Campus Eruwa.

Months/Years	Repair Cost		
01/2017	108300		
04/2017	32000		
10/2017	65100		
01/2018	48000		
05/2018	58000		
11/2018	40000		
03/2019	44100		
10/2019	52300		
03/2020	83000		
06/2020	58000		
09/2020	60000		
11/2020	62500		
04/2021	73500		
06/2021	94500		
11/2021	80000		
01/2022	13000		
03/2022	80750		
05/2022	187500		
11/2022	866000		





© Association of Academic Researchers and Faculties (AARF)

The data presented above is summarized as the	us		
Year	Repair Cost		
2017	96205		
2018	145000		
2019	96300		
2020	262510		
2021	247000		
2022	145240		

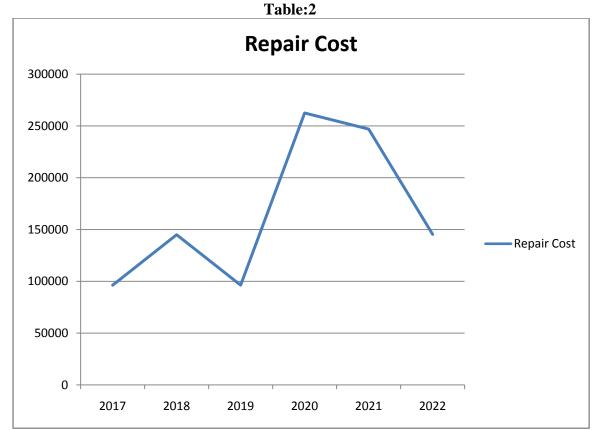


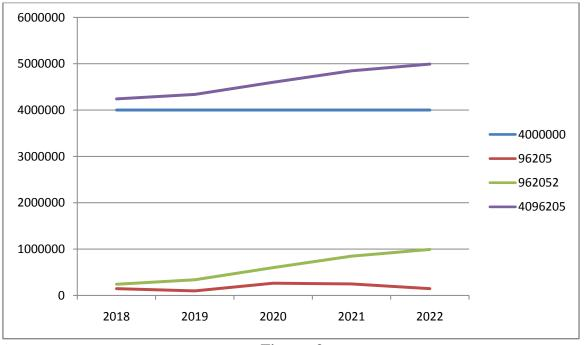
Figure: 2

The technique former stated is custom to control the day that consumes tiniest value of usual annual cost. The obtaining cost of the making plant as at 2008 is N= 5,000,000 and its ScuffleValue is N= 1,000,000.

© Association of Academic Researchers and Faculties (AARF)

2017	4000000	96205	96205	4096205
2018	4000000	145000	241205	4241205
2019	4000000	96300	337505	4337505
2020	4000000	262510	600015	4600015
2021	4000000	247000	847015	4847015
2022	4000000	145240	992255	4992255

Table:3





3. Conclusion:

In this paper, we demonstrate how depreciating equipment can be replaced based on the replacement model, which takes into account items whose maintenance and repair costs increase over time without accounting for variations in the price of cash (i.e., either increase or deflation) during the study period. The analysis indicates that after five years of operation, the manufacturing plant's minimum average yearly cost is met. This indicates that after five years of operation, it would have been economically reasonable to remove and replace the 250KVA Mikano generating plant at The Polytechnic Ibadan, AdeseunOgundoyin Campus Eruwa.

[©] Association of Academic Researchers and Faculties (AARF)

A Monthly Double-Blind Peer Reviewed Refereed Open Access International e-Journal - Included in the International Serial Directories.

References:

- Ajibola, A. Desu (2012). Simplified Operation Research, Mac Graphics Printers, Ijebu-Ode, Ogun State, Nigeria.
- G.S.Mahapatra ,T.K.Roy, Intuitionistic Fuzzy Number and Application on System Failure. Journal of Uncertain Systems Vol.7, No.2, 92-10, 2013.
- Allen H. Tai, Wai-Ki Ching (2005). On the use of renewal theory in machine replacement models, International Journal of Applied Mathematical Sciences, India.
- T. Nagalakshmiand G. Uthra, Optimal Solution to Fuzzy Cargo Loading Problem using Generalized Trapezoidal Fuzzy Numbers, Global Journal of Pure and Applied Mathematics, Vol.12, No.1, (2016), 180-184
- Murthy, R. M. (1999). Linear and Non-Linear Programming, S. Chand and Company Limited, Ram Nagar, New Delhi, India.
- G.Uthra, K.Thangavelu and P.Kannagi, Optimal Solution of an Intuitionistic Fuzzy Replacement Problem. International Journal of Pure and Applied Mathematics Volume 119 No. 9, 223-231, 2018.
- Zhao, X. F., Chen, M., Nakagawa, T, Three kinds of replacement models combined with additive and independent damages. In Proceedings of the Nineth International Symposium on Operations Research and Its Applications (ISORA'10), 31–38, 2010.
- Prem Kumar Gupta, D. S. Hira (2010). Operations Research, S. Chand and Company Limited, Ram Nagar, New Delhi, India.
- T.D.Dimitrakos, and E. G. Kyriakidis (2007). An improved algorithm for the computation of the optimal repair/replacement policy under general repairs; European Journal of Operational Research; 775–782.
- Qazi Z., Vijay, K. K and Bhambri(2008), Business Mathematics, Vikas Publishing House PVT Limited, Delhi, India.
- S. Bharati (2021). Ranking Method of Intuitionistic Fuzzy Numbers. Global Journal of Pure and Applied Mathematics, 4595-4608..

© Association of Academic Researchers and Faculties (AARF)